

Asia collection

Elegant design combining angular forms with functional and stylish details. Extra comfort, rich aesthetics and perfect harmony, all together in the Asia collection, each offering an exclusive living space atmosphere... Asia, the most anticipated of 2024, is now in Weltew Home stores and **weltew.com** with its classic and modern lines.



index

- **04** living room
- 16 wall unit
- **24** bedroom
- 34 dining room













Production **Details**.

Asia Sofa Set, kiln-dried hornbeam, plywood and chipboard in the frame; feather on medium soft sponge in the upholstery of the seat, feather sponge in the arms and back and woven fabric in the covering. The lower main carriers of the product are made of kiln-dried hornbeam and profile. The feet of the product are made of natural dried hornbeam.

Functional Features.

Asia Sofa Set consists of three, two and one seater modules. Easy-to-clean knitted fabric is used in its upholstery. Medium soft seating; feather sponge is used in the arms and back. Thanks to the mechanism used in Asia sofa set, the arm and back parts can be opened back and offer a single bed option and TV seating feature. There are different color fabric alternatives in the product. High legs provide ease in robot vacuum cleaner use and daily cleaning.



Compatible With Cleaning and Robot Vacuum



Single Bed & Tv Session




Easy Wipe Knitted Fabric





Coffee Tables.





NESTING TABLE

Seating Modules.



3 SEATER SOFA G: 235 cm D: 104 cm Y: 83 cm

2 SEATER SOFA
G: 200 cm D: 104 cm Y: 83 cm
Bed Size: 145x100 cm





Instructions For Use.

Asia Sofa Set; It is not suitable for cleaning methods that will damage the structure of the fabric such as cologne, wet towels, bleach and cleaning with a vacuum cleaner. It is recommended to use a cloth moistened with pure water for cleaning.







Get caught up in the details.

Multiple shelves, cabinets that make life easier with storage volume and the elegance offered by complementary details, all together in Asia Wall Unit, in your living room!

With multiple cabinet options and shelf options with original design, it is always at your side to display your most special memories.

Functional Features.

The unit is suitable for TVs of different sizes up to 60 inches. Right and left glass doors have a push-to-open feature. MDF handles are used on drawers and cabinet doors.





The oval cuts used on the top block and table offer a unique appearance. It has a unique appearance with its feet and handles painted with 1st quality paint.

Sizes &

Modules.



UPPER BLOCK

G: 160 cm D: 25 cm Y: 25 cm



TV BLOCK

G: 210 cm **D**: 47 cm **Y**: 50 cm



DISPLAY CABINET LEFT



DISPLAY CABINET RIGHT

G: 65 cm D: 46 cm Y: 171 cm

Production **Details**.

Product legs are made of dried hornbeam, handles are made of painted MDF, all remaining sections are made of 1st quality particle board. MDF processing is applied to the legs and drawer edges. Rounded edges are used on the top block and table. Braked rails and hinges are used on the cabinets and drawers.



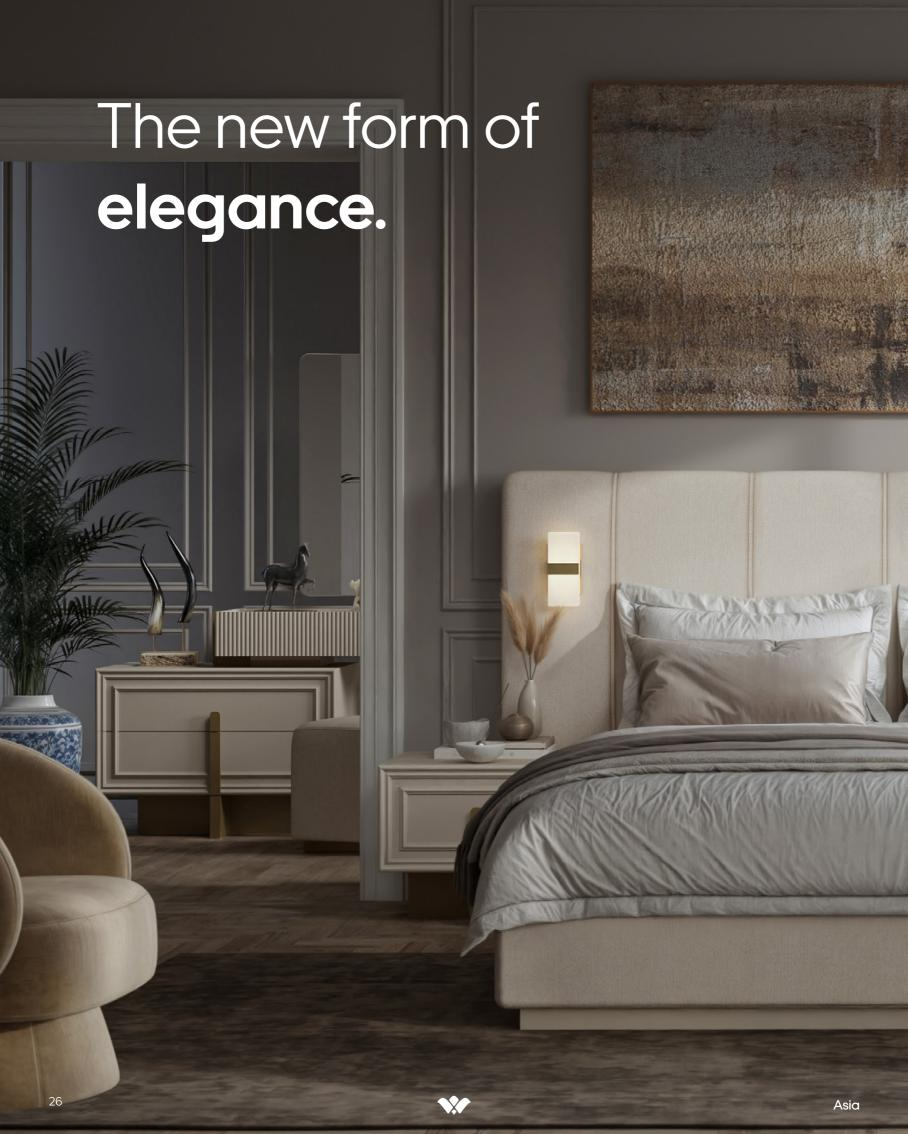
Instructions For Use.

You can wipe your furniture with a damp cloth. Protect from direct sunlight.

Avoid prolonged contact with hot surfaces and water.













Perfect Balance...

Rich design details come together with the balanced integrity of materials with different identities such as mirror, wood, fabric and metal.

Functional Features

Base, wardrobe and other modules offer functional details that make life easier. Six-door cabinets are offered in two forms, mirrored and non-mirrored. In the mirrored version, bronze mirror is used on the middle doors. Handles and feet are painted MDF. Self-bracing hinges and rails are used on the doors and drawers. There are 3 aluminum hangers in the cabinet. The form of the dresser mirror is CNC machined. Daylight bronze wall lamp is used in base lighting.

Production Details

The product is made entirely of first quality melamine coated particle board, handles and legs are made of MDF. The bed base and headboard are completed by covering the particle board with styrofoam, sponge and fabric. There are 2 high-strength shock absorbers, 2 galvanized scissors and 2 safety locks on the bed base. Braked hinges are used on the wardrobe doors and braked rail system is used on the drawers. There are 3 hangers inside the wardrobe. The dresser mirror is shaped by CNC for visualization purposes.






Sizes &

Modules.



WARDROBE (6 Doors)



HEADBOARD



BED 180 G: 193 cm D: 216 cm Y: 32 cm



BED 160 G: 173 cm D: 216 cm Y: 32 cm



DRESSER G: 156 cm **D**: 47 cm **Y**: 80 cm



POUF G: 40 cm **D**: 40 cm **Y**: 44 cm



CHEST OF DRAWER

G: 60 cm D: 47 cm Y: 106 cm



G: 55 cm D: 47 cm Y: 45 cm





Instructions For Use.

You can wipe your furniture with a damp cloth. Protect from direct sunlight. Avoid contact with hot surfaces, alcohol and all alcohol-containing liquids, prevent prolonged contact of water with the surface.













Stylish. Impressive.

The embroidery on its legs and the aesthetics of its handles were specially designed for those who want to achieve an impressive living room appearance.

Functional Features

The table and chairs meet the expectations of ergonomics and functionality. The table top is inlaid. The console, which creates a wide area of use for dinnerware and presentation accessories, the mirror that undertakes a complementary task with its special form and the painted handles, which are one of the delicate features in its design, stand out as a delicate decoration element. Its service life has been increased with the slowing shock absorbers used in its doors and drawers.





Production **Details.**

The dining table is made entirely of MDF. CNC cutting was used for shaping the top. The table legs are made of MDF painted in gold. The handles, table and console legs are made of MDF. The remaining sections are made of particle board. The chair tops are made of bent particle board. They are covered with sponge and woven fabric.






Instructions For Use.

You can wipe your furniture with a damp cloth. Protect from direct sunlight. Avoid contact with hot surfaces, alcohol and all alcohol-containing liquids and prevent prolonged contact of water with the surface.

Sizes &

Modules.





CONSOLE G: 212 cm **D**: 47 cm **Y**: 80 cm



MIRROR
3: 86 cm D: 9 cm V: 89 cm



TABLE (Closed)
G: 164 cm D: 90 cm Y: 77 cm
TABLE (Open)
G: 204 cm D: 90 cm Y: 77 cm



G: 51 cm **D**: 57 cm **Y**: 84 cm



